

Youth participation in national parliaments



Copyright © INTER-PARLIAMENTARY UNION (IPU), 2014

All rights reserved. No part of this publication may be reproduced, stored in a retrieval system, or transmitted in any form or by any means, electronic, mechanical, photocopying, recording, or otherwise, without the prior permission of IPU.

This publication is distributed on condition that it be neither lent nor otherwise distributed, including by commercial means, without the prior permission of the publishers, in any form other than the original and on condition that the next publisher meets the same requirements.

Applications for the right to reproduce or translate this work or parts thereof are welcome and should be sent to IPU. Member Parliaments and their parliamentary institutions may reproduce or translate this work without permission, but are requested to inform IPU.

IPU gratefully acknowledges the support of Worldwide Support for Development (WSD) in the production of this report.

ISBN 078-92-9142-619-5

Original version: English

Cover: Mathias Reynard, the youngest Member of the Swiss Parliament. © Reuters (R. Sprich), 2011 Layout: Pitch Black Graphic Design, Berlin/The Hague

Youth participation in national parliaments

Executive summary

The topic of youth participation in politics has found its place on the global agenda, with new attention directed to the question of how to elect more young people to national parliaments and other political positions.

The Inter-Parliamentary Union (IPU) adopted the resolution *Youth participation in the democratic process* at its 122nd Assembly (Bangkok, March–April 2010) and established the Forum of Young Parliamentarians in 2013. It subsequently designed and distributed a questionnaire on youth participation in national parliaments to all its Member Parliaments. This report analyses the nearly 100 responses received by early October 2014, focusing on patterns of youth representation in national parliaments, statutory regulations regarding rights to vote and to run for political office, and the presence of measures to promote youth participation.

In line with the Rules and Working Modalities of the IPU Forum of Young Parliamentarians, parliamentarians in this report are considered "young" if they are under 45 years old. Recognizing variations in definitions, however, the report presents the first-ever world ranking of young parliamentarians according to three cut-off ages: 30, 40 and 45. These data and rankings reveal the trends below.

- When "young" is defined as under 30, only one country, Norway, breaks the 10 per cent barrier. Two thirds of single and lower houses of parliament have 2 per cent or fewer young parliamentarians. All upper houses have less than 6 per cent, with three quarters electing no young parliamentarians at all.
- When "young" is defined as under 40, the proportion
 of young parliamentarians increases slightly. Leading
 countries are San Marino and Denmark for single and
 lower chambers, and Kenya and Belgium for upper houses.
 About half of all single and lower chambers have between
 10 and 20 per cent young legislators. Upper houses fare
 less well, with the vast majority scoring below 10 per cent.
- When "young" is defined as under 45, some States show substantial progress, most notably the Netherlands with more than 60 per cent young parliamentarians in the lower house. Indeed, more than one third of the single and lower chambers examined in the report had more than 30 per cent young people in parliament. Upper houses perform less well, however, with the top countries, like Belgium and Kenya, electing only half as many young representatives.

When youth participation is compared with that of other age cohorts and disaggregated by sex, several notable trends come to light.

- The largest number of parliamentarians, both men and women, falls in the 51–60 age range. Men parliamentarians outnumber women parliamentarians in every single age group.
- Across all the chambers analyzed in the report, the largest gap in representation is between men over 45 and women under 45, suggesting that younger women are doubly disadvantaged compared to parliamentarians with other demographic profiles.
- Among the youngest parliamentarians in each chamber, two thirds were first elected between the ages of 21 and 30. About two thirds are men, and one third women.

Statutory regulations establish access to political rights, including the right to run for public office. The questionnaire uncovered several shared tendencies.

- The voting age of 18 is more or less universal, with virtually no differences across parliamentary chambers.
- The age at which a citizen can stand for office varies more substantially. Nearly half of the chambers studied stipulate a minimum age of 18. In most cases, however, citizens must wait several years most often until age 21 or 25, but sometimes as long as age 35 or 40.
- Data in this report suggest a clear relationship between higher eligibility ages and the lower representation of young lawmakers. This is especially the case for upper houses of parliament.
- Very few countries have recently changed the regulations, but those that have done so have moved uniformly to reduce their age requirements.

The questionnaire uncovered a variety of measures used around the world to promote youth representation, in terms of the election of more young parliamentarians and the formation of public policies responsive to the needs and priorities of young people.

- Youth quotas are a measure that could directly contribute to the election of more young parliamentarians. According to the survey, however, this tool is only rarely used.
- A small but growing number of chambers reported the existence of parliamentary networks, both formal and informal, bringing together young parliamentarians.

• Other networks are not exclusively composed of young legislators, but serve to coordinate the work of parliamentarians interested in promoting youth issues in public policy. • When asked whether there were "any parliamentary bodies dealing with youth issues", nearly 75 per cent of the respondents answered "yes". • Among these, 31 chambers reported the existence of a committee with "youth" or "children" in its title. However, few of those committees focused solely on youth or children, dividing their attention between other subjects - particularly education, family and sports - or other marginalized groups. • Youth parliaments, finally, exist in more than one third of the countries responding to the questionnaire. About half enjoy a formal relationship with the national parliament, but the majority are coordinated by non-governmental organizations, government ministries, and schools and other local authorities. In sum, this mapping exercise reveals some encouraging patterns, but also the need for further action to support the greater inclusion of young people and youth perspectives in parliament. Country-level experiences also point to some emerging "best practices" that should be further developed and shared with other parliaments around the world.

||

Introduction

Political participation by young people has emerged in recent years as a crucial new focus of efforts to enhance democracy worldwide. This attention apparently springs from two trends that appear, at first glance, to exist in tension with one another. The first concerns worries about "political apathy" among young people, measured largely in terms of low voter turnout. The second is increased recognition of the central role played by young people in movements for democracy around the globe. Together, these trends have inspired nongovernmental organizations to launch new programmes to identify and train youth activists to become political leaders.¹

Other international organizations have also taken initiatives in this regard. In 2013, the UN Secretary-General, Ban Ki-moon, appointed a special Envoy on Youth.4 The same year, United Nations Delevopment Programme (UNDP) published a report. Enhancing youth political participation throughout the electoral cycle, before drafting the UNDP Youth Strategy for 2014–2017, the core goal of which is to strengthen youth participation in politics and public institutions. Similarly, the theme of the 2014 International Day of Democracy was "Engaging young people on democracy" and the focus of the Council of Europe's Third World Forum for Democracy, to be held in November 2014, is "From participation to influence: Can youth revitalize democracy?"



Young people play a key role in movements for democracy around the globe. © Reuters (A. Waguih), 2013

They also led to the inclusion of youth participation on the agenda of the IPU, which adopted the resolution Youth participation in the democratic process at its 122nd Assembly (Bangkok, March–April 2010).² The IPU subsequently established the Forum of Young Parliamentarians in 2013, with the aim of "enhancing the quantitative and qualitative participation of youth in parliaments and in the IPU".3 The first-ever IPU Global Conference of Young Parliamentarians was convened in October 2014 on the theme "Taking democracy to task".

- 1. See for example https://www.ndi.org/youth.
- 2. The resolution is available at http://www.ipu.org/conf-e/122/res-3.htm. 4. See www.un.org/youthenvoy/about/.
- 3. See http://www.ipu.org/strct-e/young-new.htm.

The topic of youth participation in politics is therefore clearly on the agenda. Yet in debates over whether young people are disengaged and alienated from formal politics, or active and creators of new forms of doing politics (for a review, see Farthing, 2010), most attention has focused on young people as voters and as social movement activists (Carroll, 2011; Desrues, 2012; Diuk, 2013). Rarely has the question been conceptualized in terms of the need to elect and appoint more young people to political positions. Moreover, when youth representation has been discussed in policy or academic circles, the focus has been on mechanisms of policy consultation like youth councils and youth parliaments, which aim to give young people a voice in political debates and policy proposals (Matthews, 2001; Patrikios and Shephard, 2014; Shephard and Patrikios, 2013).

The presence of young people in elected positions is important for a variety of reasons. First, the median age of the world's population is 28.5 (UNDESA, 2013). Half of the global population is younger, with the median age dropping to 26.4 in less developed regions and 19.3 in the least developed. Further, among the voting age population worldwide, 49 per cent are between the ages of 20 and 39 (UNDESA, 2013).5 Young people, like women, are therefore a politically "excluded majority" (Joshi, 2014). It is perhaps for this reason that, when surveyed, parliamentarians identify "age" and "gender" as the two most legitimate identities for positive action in candidate selection processes (Lisi and Freire, 2012). In other words, if young people constitute a large proportion of the population, they merit more than a token presence in legislative institutions for reasons of justice and democratic legitimacy. As the IPU noted in its 2010 resolution, "meaningful democracy requires the full and active participation of young people".

Second, when a significant segment of society is not included in political debates and decision-making, their policy interests may be overlooked – advertently or inadvertently – and the resources they may bring to politics may be lost, to the detriment of all. The participation of young people can be crucial "to prevent the ills affecting them in particular", and for "enhancing democracy and placing new issues on the political agenda" (IPU, 2010).

Third, the inclusion of young people in parliaments and other elected assemblies may play an important symbolic role in motivating younger citizens to become more politically involved, by demonstrating that politics is open to their participation and by providing potential role models (Bouza, 2014). At a time when many young people are expressing a "dwindling interest in formal political activity", youth participation can promote "active citizenship" and offer new "opportunities for civic engagement, education, and learning about government", thereby "strengthening young people's social responsibility" (IPU, 2010; see also: Mansbridge, 1999; Phillips, 1995).

5. The author's calculations are based on data from UNDESA (2013).

Despite the importance of youth participation, very little is known about the age profiles of parliamentarians, apart from a handful of individual country studies (Burness, 2000; Kissau, Lutz and Rosset, 2012) and single-region comparisons (Joshi, 2013; Joshi and Och, 2014). There is also little systematic information on mechanisms to enhance youth participation in electoral politics, beyond brief mentions in assorted case studies that often address other topics, like internal party democracy (Scarrow, 1999), candidate selection procedures (Reiser, 2014), or women's representation (Darhour and Dahlerup, 2013).

The paucity of information on youth representation in national parliaments prompted the IPU, in light of its position as the global reference point on parliaments, to design a questionnaire on youth participation in national parliaments that was distributed to all IPU Members. This report analyses the nearly 100 responses that had been received by the beginning of October 2014. It focuses on patterns in youth representation in national parliaments, statutory regulations regarding the rights to vote and run for political office, and the presence of measures to promote youth participation.

The initial findings point to substantial progress in some countries in electing parliamentarians from younger age cohorts, while other countries continue to lag behind. Gender differences are also evident, with the women who are elected often being from younger age groups. Trends in eligibility ages have been relatively stable, although a handful of countries have lowered their minimum ages to vote or to run for office in recent years. Strategies to promote youth representation encompass measures to elect more young parliamentarians, like youth quotas, and structures to devise and inform public policies that will be responsive to the needs and priorities of young people, including various types of parliamentary bodies. A number of countries have also established youth parliaments, a longer-term measure that can help promote youth participation into the future.

Youth and representation

One of the challenges in a study of young parliamentarians relates to ambiguities surrounding the definitions of "youth" and "political participation". As UNDP (2013, p. 13) notes, many UN entities define "youth" as the population segment between 15 and 24 years of age. However, age-related exclusion in the political sphere often extends beyond the age of 24, so much so that individuals under the age of 35 are rarely found in political office. "Youth" is similarly defined in a broad manner across the survey responses analysed in this report, from 25 to 30, 35, and even 40 years of age. To be consistent with the Rules and Working Modalities of the IPU Forum of Young Parliamentarians, parliamentarians in this report are considered "young" if they are under 45.6 The concept of "political participation" is similarly broad, being used to describe many different parts of the political process, before, during and after elections. While voting is often viewed as the key political right, discussion at the national and international levels has increasingly moved towards understanding political participation in terms of equal access to decision-making positions as well (Krook and True, 2012). In line with this usage, the term "participation" is used here to refer to numerical presence in parliament and other elective institutions.

Debates about participation in this sense have accelerated globally over the past two decades, with women being the main focus of attention. As a result, the percentage of women in national parliaments has nearly doubled in the past 20 years, from 11.7 per cent in 1997 to 21.8 per cent in 2014, according to the IPU's online database on Women in National Parliaments.7 A key factor driving this change has been the adoption of various types of electoral gender quotas by national parliaments and political parties in more than 100 countries (Krook, 2009). Activism and research have also focused on the political inclusion of ethnic minorities, with seats being reserved for these groups in almost 40 countries (Hughes, 2011; Krook and O'Brien, 2010). Over the past several years, two other groups – sexual minorities and people with disabilities - have come into greater focus as groups that deserve to be included in the political process (Reynolds, 2013). In contrast, only a few countries have discussed or approved age-based guotas – despite the fact that "age" and "gender", according to one survey (Lisi and Freire, 2012), are viewed as the two most widely accepted categories in need of enhanced political representation.



6. Ibid.3

Too young to cast a ballot, students vote with their feet and march against racism. © Reuters (W. Burgess), 1998

7. See www.ipu.org/wmn-e/arc/world010197.htm and www.ipu.org/wmn-e/world.htm.

Age, or "youth", may be considered by some to be qualitatively different from these other types of identities simply because it is seen as a temporary phase that people "grow out of" over time – in contrast to features like sex and race, which tend to be seen as less mutable. Nonetheless, as research on socialization suggests, being part of an age cohort can also define a social perspective or reflect a shared experience of certain historical events – all of which can be carried forward in time, with longer-term political implications (Inglehart, 1997; Ingelhart and Norris, 2003). In addition, some policy issues may be of particular concern to young people owing to their position in the life cycle: examples are education, university tuition, employment and military service, and issues like climate change and technology, which will likely have a greater impact on future generations.

Diego Ventimilla, youngest parliamentarian in Ecuador and Board Member of IPU's Forum of Young Parliamentarians. © IPU (P. Albouy), 2014 least in part, by existing political discourses and practices that overlook or exclude their needs and interests (Cammaerts et al.; 2014). These patterns indicate a degree of alienation from formal politics, and pose practical problems when recruiting young candidates, since party membership is typically required by many parties before a person can be selected.

Third, in many political parties, a key informal requirement to be nominated as a parliamentary candidate is prior political experience, often at the local or regional level. Young prospective candidates must thus contend with a double challenge: being viewed as "too young" or "immature" because of their age, and having a short or non-existent political career. Both these factors may render them "less



There are several reasons why young people may be underrepresented in terms of their numbers in the population. First, the minimum age required to run for office is, in many countries, somewhat higher than the minimum voting age. Young voters must therefore sometimes wait until age 25, 35, or even 45 before they are permitted to present themselves as candidates. This is especially true for the upper house of parliament, which tend to require a higher minimum age.

Second, international studies – and political debates – show that young people are much less likely than older citizens to vote and join political parties (Goerres, 2009). Whether this is due to a general decline in civic engagement (Putnam, 2000) or a tendency among younger cohorts to be less interested in formal political activities (Miller and Shanks, 1996) is not clear. However, some observers have suggested that young people remain interested in politics more broadly but are simply more active in alternative forms of political participation (Briggs, 2008; Sloam, 2007). This is because they are turned off, at

qualified" in the eyes of party elites, regardless of the many resources and new perspectives that young representatives could bring to the political sphere.

 6

Survey findings

The IPU sent the youth participation survey to all Member Parliaments. By the time of this report, 98 responses had been received from 76 countries: 72 from single or lower houses and 26 from upper houses. In some cases, information was received from only one chamber of a bicameral parliament. A list of respondents is available in Annex 1. Nearly half of the questionnaires returned were from Europe and North America (44 chambers in 35 countries), followed by Africa (18 chambers in 16 countries), Asia (17 chambers in 11 countries), Latin America and the Caribbean (13 chambers in 9 countries), the Pacific (5 chambers in 4 countries), and the Arab States (1 chamber in 1 country). The preliminary results are presented in Table 1 and analysed below, to be updated as new data become available.

The text of the questionnaire is presented in Annex 2. The demographic information requested from each parliament/ parliamentary chamber included a breakdown of its members by age cohort and sex, the name, age and sex of the youngest member of parliament, and the political party affiliation of parliamentarians by age and sex.8 The survey inquired about statutory regulations, namely the minimum age for voting and running for parliament, and whether either of these limits had recently been changed. The final part contained a series of questions about measures to promote youth representation, including the presence of quota policies, caucuses or networks of young parliamentarians or dealing with youth issues, parliamentary committees addressing youth questions, youth parliaments to engage young citizens, and other measures to recruit and support youth participation.

Table 1: Members of Parliament under 30

Single and lower houses of parliament*			
Rank	per cent	Country	
1	10.1	Norway	
2	9.0	Denmark	
3	6.0	Cuba	
11	"	Latvia	
4	5.8	Chile	
5	5.6	Slovenia	
6	4.8	Serbia	
7	4.7	Canada	
8	4.4	Austria	
9	3.7	Sweden	
10	3.6	Andorra	
11	3.3	Luxembourg	
11	"	San Marino	
12	3.2	Iceland	
13	3.0	Zimbabwe	
14	2.9	Indonesia	
"	"	Malta	
15	2.8	South Africa	

16	2.6	Germany
"	11	Netherlands
17	2.5	Paraguay
18	2.4	Bosnia and Herzegovina
11	11	Trinidad and Tobago
19	2.2	India
"	"	Portugal
20	2.0	Belgium
11	"	Estonia
11		Hungary
11	11	Poland
21	1.8	Niger
22	1.7	Greece
"	"	Philippines
23	1.6	Brazil
24	1.5	Switzerland
25	1.4	Sri Lanka
26	1.3	Montenegro
"	11	Rwanda
27	1.2	China

Single and lower houses of parliament* per cent Country Ireland Viet Nam 28 1.1 Nicaragua 29 1.0 Finland 30 0.9 Burundi Equatorial Guinea Spain 31 0.8 Japan New Zealand 32 0.7 Australia Croatia Lithuania 33 0.6 Zambia 34 0.5 Myanmar 35 0.3 Bangladesh 36 0.2 France 37 0.0 Cameroon Cabo Verde Chad Cyprus Democratic Republic of the Congo Malaysia Micronesia (Federated States of) Monaco Mongolia Mozambique Peru Qatar Republic of Korea Sao Tomé and Principe Suriname Tuvalu Uruguay

Rank	per cent	Country
1	5.9	Kenya
2	3.2	Trinidad and Tobago
3	1.7	Belgium
11	11	Ireland
4	1.1	Spain
5	0.5	Myanmar
6	0.0	Australia
11	11	Austria
11	11	Belarus
11	11	Bosnia and Herzegovina
11	11	Brazil
11	11	France
11	11	India
11	11	Japan
11	11	Malaysia
11	11	Namibia
11	11	Netherlands
11	11	Paraguay
11	11	Philippines
11	11	Poland
11	11	Russian Federation
11	11	Rwanda
11	11	Switzerland
11	11	Uruguay
11	11	Zimbabwe***

^{*} Data on the age distribution of parliamentarians in Mauritius were not provided.

^{**}Data were not provided on the age distribution of parliamentarians in Canada.

^{***}Calculations for Zimbabwe are based on responses from 38 of 80 legislators.

^{8.} The data on political party affiliations have not yet been analysed.



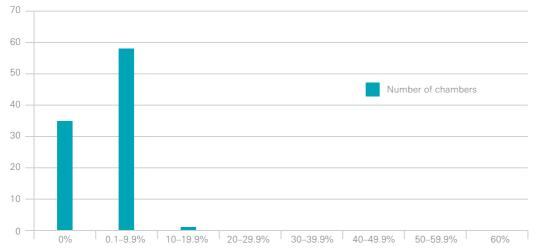
Chloé Smith became the youngest member of the UK House of Commons in 2009 when she won a by-election at the age of 27. © IPU (L. Fortunati), 2014

Age cohorts and young parliamentarians

Data were collected on the number of parliamentarians per age cohort disaggregated by sex. Given the debate on the definition of "young" parliamentarians, the responses were analysed using three cut-off ages: 30, 40 and 45. The percentage of parliamentarians in each of these groups was calculated for each parliamentary chamber. Country rankings for single and lower houses and for upper houses of parliament, respectively, are presented on page 8 (percentage of parliamentarians under 30), Annex 3 (percentage under 40) and Annex 4 (percentage under 45).

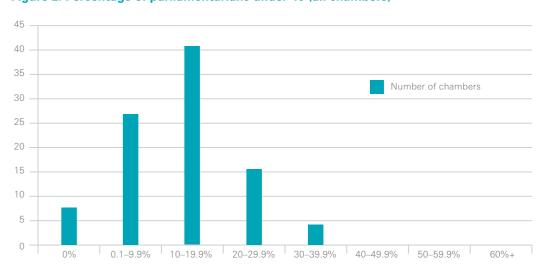
When "young" is defined in terms of parliamentarians under 30, the data reveal that the election of very young parliamentarians is extremely rare (see Figure 1). Only one country, Norway, breaks the 10 per cent barrier. Among single and lower chambers of parliament, two thirds have 2 per cent or fewer young legislators – and among these, 20 have no young parliamentarians at all. Upper houses perform even less impressively. Every single chamber has less than 6 per cent young parliamentarians, with Kenya taking the top spot at 5.9 per cent. Three quarters of upper houses have no young parliamentarians.

Figure 1: Percentage of parliamentarians under 30 (all chambers)



When the cut-off is changed to age 40, the proportion of young parliamentarians increases slightly (see Figure 2). Among single and lower houses of parliament, four countries – San Marino, Denmark, Serbia and the Netherlands – break the 30 per cent mark. Just under half of the chambers have between 10 and 20 per cent young parliamentarians. Nearly one quarter have less than 10 per cent, including four with no young lawmakers. Among upper houses, only Kenya and Belgium exceed 20 per cent parliamentarians under the age of 40. The majority, 18 of the 25 chambers with data, fall below 10 per cent. These patterns suggest that, while youth participation remains impressive in a handful of countries, the trend towards inclusion remains weak when "young" is defined as being under 40 years old. Upper houses continue to perform less well than single and lower houses of parliament overall.

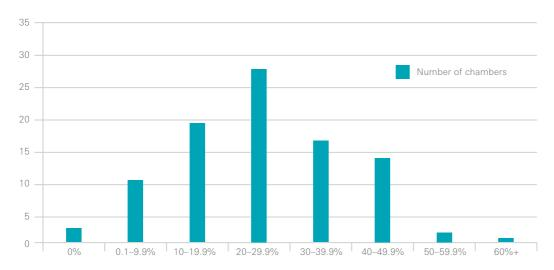
Figure 2: Percentage of parliamentarians under 40 (all chambers)



When the definition of "young" is expanded to include parliamentarians aged under 45, the picture changes quite dramatically (see Figure 3), with some States making substantial progress. Among single and lower houses of parliament, the Netherlands tops the rankings with more than 60 per cent young parliamentarians. It is followed by San Marino and Andorra with 50 per cent or more. In all, more than one third of the chambers in the study surpassed 30 per cent young people in parliament. In contrast, only two countries, the Pacific Island nations of the Federated States of Micronesia and Tuvalu, had no young parliamentarians. Only five had fewer than 10 per cent.

Developments are less positive when upper houses are examined. The overall share of youth in parliament decreases substantially in comparison, with the top countries, Belgium and Kenya, electing more than 30 per cent young parliamentarians – only half the share in the highest-ranking countries among single or lower houses of parliament. More than one third of upper chambers have less than 10 per cent young parliamentarians, although only one country – Uruguay – has none at all.

Figure 3: Percentage of parliamentarians under 45 (all chambers)



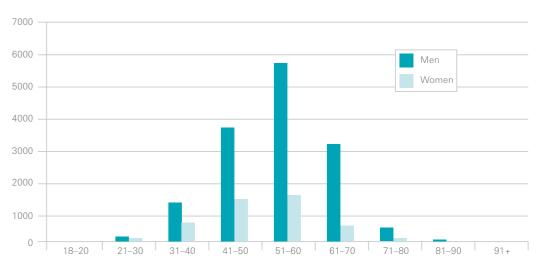
Jeniffer Vel, member of the Seychelles National Assembly and of IPU's Forum of Young Parliamentarians. © IPU (P. Albouy), 2014



To contextualize youth representation in relation to that of other age groups, the analysis next examined patterns across age cohorts, divided by sex. Figure 4 maps the number of parliamentarians in each age cohort across all of the 98 parliamentary chambers responding to the questionnaire. Several trends are apparent from the data. First, when all parliamentarians are considered, the largest number by far – both men and women – fall in the 51–60 age range. The next largest group is the 41–50 age cohort. Most parliamentarians are therefore middle-aged, with younger – as well as older – groups far less well represented.

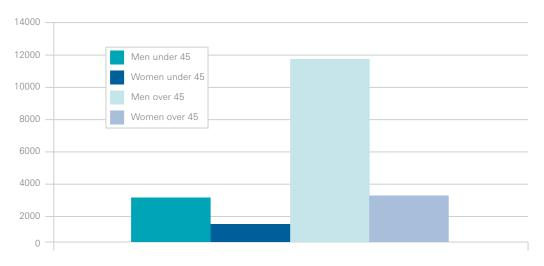
Second, within each age cohort, men parliamentarians outnumber women parliamentarians, in most cases by significant margins. A closer look at these disparities yields an interesting observation. The three largest groups of men, in absolute numbers, are those in the 41-50, 51–60 and 61–70 age groups. The three most dominant groups of women, however, are collectively younger, falling in the 31–40, 41–50 and 51–60 age cohorts. Women legislators on balance, therefore, are more likely to be younger than their male counterparts.

Figure 4: Number of men versus women parliamentarians by age cohort (all chambers)



Third, there are important interaction effects between age and sex. Figure 5 divides men and women parliamentarians according to the IPU-defined threshold of age 45. Viewed in absolute numbers, the graph is striking: there are more men than women in both age groups, but men over the age of 45 far outnumber members of the three other groups. Another unexpected finding is the comparable numbers of younger men and older women elected. The biggest gap, in contrast, is between younger women and older men, suggesting that younger women are doubly disadvantaged compared to parliamentarians with other demographic profiles.

Figure 5: Number of men and women parliamentarians under and over age 45 (all chambers)



The final analysis concerns the youngest parliamentarians in each chamber and the age at which they were first elected. In two thirds of the chambers responding to the survey, the youngest lawmakers were first elected when they were between the ages of 21 and 30. One fifth arrived in parliament between the ages of 31 and 40. The youngest representatives in six houses of parliament were first elected between the ages of 18 and 20, while five were first elected between 41 and 50.9 About two thirds are men, while less than one third are women. The youngest lawmakers, therefore, are more often young men than young women, although women command a respectable share, confirming the general trends illustrated above.

Statutory regulations

One possible explanation for the relative absence of young people in parliament, especially among the youngest age groups, may be the laws regulating political rights. The survey therefore requested information on eligibility ages for voting and running for parliamentary office. The responses reveal that the voting age of 18 is more or less universal (85 per cent, or 83 of the 98 responses received), with virtually no differences across parliamentary chambers. Citizens have the right to vote at earlier ages – 16 and 17 – in Austria, Cuba, Nicaragua and Indonesia. They must wait to vote later – at ages 19, 20 and 21 – in the Republic of Korea, Cameroon, Japan and Malaysia.¹⁰

In contrast, the age at which a citizen can stand as a candidate varies more widely. The largest share of chambers in the survey stipulates a minimum age of 18 (43 per cent, or 42 chambers). More commonly, however, citizens must wait several years after gaining the right to vote before they are eligible to run for parliamentary office – usually until age 21 (18 per cent, or 18 chambers) or 25 (19 per cent, or 19 chambers). The longest wait is generally required to run for election to the upper house of parliament, where the minimum age for candidates can be as high as 35, as for the upper houses in Brazil, Burundi, Paraguay and the Philippines, or even 40, which is the case for the upper houses in Cameroon. Rwanda and Zimbabwe.

Putting these two pieces of information together, there is no gap in age required to vote and to run for election in 35 chambers (36 per cent) in the survey. The gap in the other 56 chambers (57 per cent), however, is not the same in all cases. It ranges from two years in Austria and Cuba to as many as 22 years for the upper houses in Rwanda and Zimbabwe. The most common eligibility gaps are three years (15 chambers) and seven years (17 chambers), reflecting common candidate eligibility ages of 21 and 25.

Very few countries have recently changed their statutory regulations. Those countries that have, however, have moved uniformly to reduce their age requirements. Austria, for example, lowered the voting age from 18 to 16, and the age to run for office from 19 to 18, in 2007. In four other cases – Belgium, the Democratic Republic of the Congo, France and Kenya – the age for candidates was lowered as a result of reform. The most dramatic change was in France, where the age required to run for the upper house was reduced from 35 to 24 in 2008.

Measures to promote youth participation

In addition to collecting information on the age and sex of parliamentarians, the survey inquired about the presence of measures to promote the participation and representation of young people in the work of national parliaments.

Youth quotas

Youth quotas could, it would seem, directly contribute to the election of more young parliamentarians. According to survey responses, however, they are only rarely used to bolster youth participation. Kenya's 2010 constitution reserves two seats for people aged 18 to 35 in the upper house, one man and one woman, allocated by political parties based on the number of seats won in the election. Along similar lines, the 2003 constitution in Rwanda reserves two seats in the lower house for citizens under 35, to be chosen by an electoral college including members of the National Youth Council. The data returned by Rwanda (lower house) indicate that these two seats are held by one woman, aged 21–30, and one man, aged 31–40. Interestingly, of the 24 seats reserved for women, 11 are held by women under 40 (45.8 per cent) and 16 by women aged between 41 and 45 (66.7 per cent).

Other quota policies used by the chambers responding to the questionnaire include quotas adopted by political parties, like Democratic Rally (20 per cent quota for those under 45, adopted in 2010) and Movement for Social Democracy (20 per cent quota for those under 35, adopted in 2008) in Cyprus, the Sandinista Front for National Liberation (15 per cent quota for youth in party leadership and electoral lists, adopted in 2002) in Nicaragua, and the Social Democratic Party (25 per cent quota for those under 25) in Sweden. The response from Mozambique indicated that a party quota was used, but no further details were provided. In Cuba, there is a "general policy" to incentivize the promotion of young candidates, while the constitution of the Labour Party in New Zealand states that electoral lists should "fairly" represent youth and other groups.

In terms of other legal measures, the response from Viet Nam indicated that reserved seats and statutory candidate quotas were used, but no further details were provided. In the Philippines (lower house), the proportional representation list portion of the electoral system (20 per cent of the total number of seats) must include 50 per cent candidates from a variety of sectors – "labor, peasant, urban poor, indigenous cultural communities, women" – as well as young people.

^{9.} Several chambers had to be excluded for lack of data.

^{10.} The upper houses in India, Ireland and Switzerland are indirectly elected by members of other bodies in which age ranges vary.



Japanese and Austrian Members of Parliament meet at the First IPU Global Conference of Young Parliamentarians in Geneva, 2014. © IPU (L. Fortunati), 2014

Quotas for young people exist in other countries but were not indicated in the responses. Seats are reserved to young people in Morocco (30 seats for young men), Kenya (12 seats in the lower house for youth, persons with disabilities and workers), and Uganda (5 seats for people under 30, one of whom must be a woman). Statutory candidate quotas are imposed on all political parties in Peru (20 per cent legislative quota for those under 30 in local and regional elections). Sri Lanka (the 40 per cent legislative quota for those under 35 was converted into a 25 per cent quota for women and youth in 2012), Tunisia (at least one candidate under 35 among the top four candidates on party lists) and Egypt (a minimum of 16 candidates on party lists across the four electoral districts). Quotas for young people have also been established by political parties in Croatia (Social Democratic Party since 2004), Germany ("newcomer quota" in various political parties), Nicaragua (40 per cent combined guota for women and youth in the Liberal Constitutionalist Party), and Senegal (20 per cent in the Senegal Socialist Party).

An open-ended question about other initiatives taken to promote youth representation in parliament yielded several further related responses. Kenya's constitution, for example, obliges parliament to enact legislation to promote the representation in parliament of several marginalized groups, including young people. In Burundi (lower house), a legislative act permits parties to place young party members in national positions. In a parallel manner, the parliament in San Marino appoints a Standing Committee on Youth Policies that is not composed of legislators, presumably to bring young people into the political decision-making process. Finally, party youth wings were mentioned in several surveys as a more indirect mechanism for identifying and grooming future party candidates.

Parliamentary networks

The survey next asked two questions regarding the presence of youth caucuses or networks, either bringing together young parliamentarians or dealing with youth issues within parliament. While not very common, networks exist in several chambers and appear in most cases to have been created fairly recently. In total, 17 networks were mentioned in the responses (17 per cent). Some networks among young elected parliamentarians are more formal in nature, like the Network of Young Parliamentarians in Cameroon, established in 2010, the Young Parliamentarians Association in Kenya, created in 2004, and the Youth Parliamentarian Cabinet in Mozambique, set up in 2010. Others are more informal groupings, as in Chile, Finland and the Philippines.

Other networks are not exclusively composed of young parliamentarians, but rather serve to coordinate the work of parliamentarians concerned with promoting youth issues in public policy. These types of groups include the bicameral Parliamentary Forum on Youth in India, the Parliamentary Network for Youth Perspectives in Politics in Sweden, and the bicameral Parliamentary Group on Childhood and Youth in Switzerland. Other networks serve as a link to youth parliaments, like the Parliamentary Network in Niger and the Chamber of Young Legislators in the Russian Federation. A more specialized group, finally, is the Youth Group of the Christian Democratic Union/Christian Social Union in Germany, which brings together CDU/CSU parliamentarians under 25 to deal with questions of sustainability and intergenerational fairness.

Parliamentary committees

The survey asked whether there were "any parliamentary bodies dealing with youth issues". Forty responses (41%) were "yes", but proceeded to name committees and commissions that did not include words like "youth" or "children" in their titles. These answers provide insight into the types of issues that are associated with young people in countries around the world. Education was perhaps the topic most often mentioned, but other issues that appeared frequently include community, culture, employment, public health, housing, human rights, science, social affairs, social welfare, sports, and technology and social media. One response explained, however, that "youth is a cross-sectional matter" and thus is taken up by all committees (Austria, lower house).

Box 1: Parliamentary bodies on youth and children

Committee on Family and Youth (Austria, UH)

Parliamentary Standing Committee on Ministry of Youth and Sports (Bangladesh)

Joint Committee on Human Rights, Rights of Children, Youth, Immigration, Refugees, Asylum and Ethics (Bosnia and Herzegovina, both houses)

Commission on Education, Youth, Sports and Leisure, Culture and Communication (Burundi, LH)

Commission on Education, Professional Formation, and Youth (Cameroon, LH)

Committee on the Family, Youth and Sports (Croatia)

Commission on Youth, Childhood and Women's Equal Rights (Cuba)

Committee on Family Affairs, Senior Citizens, Women and Youth (Germany)

Special Permanent Committee on Equality, Youth and Human Rights (Greece)

Committee on Education, Youth, Sports and Culture (Indonesia)

Joint Committee on Health and Children (Ireland, both houses)

Select Committee on Children and Youth Affairs (Ireland, LH)

Special Committee on Children and Youth Affairs (Japan, LH)

Standing Commission for Youth and Sport Affairs (Luxembourg)

Commission on National Education, Childhood and Youth (Luxembourg)

Special Commission on Education and Youth (Monaco)

Peasants, Workers and Youth Affairs Committee (Myanmar, LH)

Education, Health, Women and Children's Affairs Committee (Myanmar, UH)

Standing Committee on Gender, Youth and ICT (Namibia, UH)

Commission of Women, Youth Children, and Family (Nicaragua)

Committee on Youth, Sports and Culture (Paraguay, UH)

Commission on Education. Youth and Sports (Peru)

Senate Committee on Youth (Philippines, UH)

Committee on Youth and Sports Development (Philippines, LH)

Education, Science and Youth Committee (Poland, LH)

Commission on Education, Technology, Culture and Youth (Rwanda, LH)

Committee on Education, Science, Sport and Youth (Slovenia)

Committee on Culture, Education, Youth, Teenagers and Children (Viet Nam)

Committee on Youth and Sport (Zambia)

Committee on Youth Development, Indigenization and Economic Empowerment (Zimbabwe, LH)

UH = upper house of parliament

LH = lower house of parliament



A student casts his vote during elections for the Children's Parliament in Sanaa in 2014. © Reuters (K.A. Ali Al Mahdi), 2014

Responses from 31 chambers (32%) listed a parliamentary committee or commission that explicitly includes language about "youth" in its name. As can be seen in Box 1, many of the same subject areas appear again, particularly education, family and sports. Few of these bodies focus solely on young people or children as part of their remit, exceptions being Ireland (lower house), Japan (lower house) and the Philippines (upper house). While sometimes the focus is "youth" plus one other subject – for example, in the cases of Austria (upper house) and Bangladesh – the more general trend seems to be to place youth and children together within a long series of other issues (Bosnia and Herzegovina, both houses, and Burundi), or together with a host of other marginalized groups (Germany and Myanmar, lower house).

Data on the chairs and members of these committees and commissions reveal great variation, even if in some cases they are not complete. Eighteen chairpersons were men (62%) and eleven were women (38%). They ranged across almost all age cohorts, from 21–30 to 71–80, with the greatest number of chairpersons aged between 51 and 60 (four men and four women). Seven committees (23%) were roughly gender-balanced in terms of their composition, ranging between 40 and 60 per cent members of each sex. Five of these committees (16%) had more than 60 per cent women, while 19 (61%) comprised more than 60 per cent men. Nine committees (36%) had more than 50 per cent members under the age of 45, while 16 (64%) had below 50 per cent and were dominated by older age cohorts.

Youth parliaments

The final question in the survey concerned youth parliaments, a measure that can help promote youth participation into the future. Youth parliaments exist in 35 countries responding to the questionnaire (36%). The idea has also been discussed but not yet adopted in Bosnia and Herzegovina (upper house). According to the responses, youth parliaments in 14 countries (40%) enjoy a formal affiliation with the national parliament. However, the rest are informal and not affiliated formally to national parliaments – even though parliamentarians and parliamentary staff are involved in some of the organizing and the parliament building itself is used for meetings. Rather, primary organizing responsibility lies with non-governmental organizations, government ministries, and schools and other local authorities.

The age groups targeted vary enormously. Some youth parliaments direct their efforts at children between the ages of 8 and 13 or 14 (5 countries, or 14%). Another set is primarily focused on engaging teenagers (10 countries, or 29%). The largest group, according to the survey responses, focuses on young people from around the voting ages of 16 or 18 through to ages 30 or 35 (18 countries, or 51%). Thirteen reported data on the gender of participants, with most available information suggesting a rough gender balance of 40 to 60 per cent members of each sex. Participants are selected via a variety of methods, most often through an application process that goes to a central committee or school-based election procedures (9 countries each), but also occasionally through open and public elections (4 countries). In several cases, local youth councils play a role in the process. The frequency of activities is similarly varied. Most youth parliaments meet once a year, typically in the parliament building, after weeks or months of preparation (16 countries, or 46%). Others are conceived as an annual programme (3 countries, or 9%) or as a cycle of activities leading to a formal meeting every other year (5 countries, or 14%).

The objectives of youth parliaments fall into three broad categories. The first is a deliberative function. The aim is to listen to young people and give them a chance to express their points of view (Andorra), improve their opportunities to be heard (Finland) and articulate their concerns (Malta). This will give them a voice to define the "youth agenda" for public policy (Belarus; Kenya, upper house; Portugal; Suriname; Zimbabwe, lower house), to be transmitted – in some cases – directly to policymakers (Latvia; Luxembourg; Philippines, upper house) and even on live television (Montenegro). Another purpose is to create ongoing connections among young people, and between them and parliamentary and government officials (Estonia; Ireland, lower house; Russian Federation, both houses; South Africa, lower house; Sweden).

A second objective is awareness-raising. Youth parliaments seek to confer knowledge about parliamentary decisionmaking procedures (Austria, upper house; Greece; Peru; Portugal; Sweden), providing insight into the duties of lawmakers through simulations of parliamentary work, including preparing bills, participating in debates and voting on laws (Andorra; Democratic Republic of the Congo, lower house; France, lower house; Latvia; Slovenia). Some responses characterize this process as an "apprenticeship" (Niger) or "education on democracy" (Slovenia). In New Zealand, the experience is "as close as possible to the real thing", including constituency work and interacting with a youth press gallery. Even if the participants do not go on to be elected, the experience can help them learn how to influence government decision-making as citizens (Trinidad and Tobago, lower house).

A third purpose of youth parliaments is political empowerment. The hope is that providing young people with the experience of participatory democracy will increase active citizenship and arouse interest in public affairs (Estonia; Finland), by encouraging the development of debating and other leadership skills (Portugal; Zimbabwe, lower house). While one aim is to strengthen youth leadership in parliament (Peru), a broader goal is to promote youth-led advocacy in civil society (Australia; Belarus; Poland, lower house), thereby contributing to further democratization (Mozambique) and fostering a more positive image of youth and politics (Luxembourg).

Conclusions

The recent wave of interest in youth political participation, especially at the international level, signals a crucial new opening for debates and proposals to enhance the inclusion of young people and their perspectives in the political process. This report offers a preliminary mapping of young people in national parliaments around the world, providing the first global ranking of countries in relation to the percentage of young people in parliament under the ages of 30, 40 and 45. Based on the available data, the analysis reveals that most legislators fall in the 51–60 age range, albeit with some variations among men and women, with women being more likely to come from younger cohorts.

In terms of statutory regulations, trends in eligibility ages have been relatively stable, although a handful of countries has lowered the minimum ages to vote or to run for office in recent years. More strikingly, a variety of strategies have been developed in different countries to elect more young people to parliament, like youth quotas, to connect and support the work of young parliamentarians, especially as it concerns issues important to youth, and to build up the next generation of leaders through youth parliaments and other initiatives to engage younger cohorts of citizens, raising their interest in politics and enhancing their political efficacy. This mapping exercise thus reveals some encouraging patterns and some emerging "best practices" that support the task of engaging more young people in the work of national parliaments.

] 19

Recommendations

Collect systematic data: With the help of national parliaments, the IPU should collect and report data on the age of parliamentarians, disaggregated by sex. This information can then be used to assess progress – and the need for action - to ensure that young men and women are included in greater numbers in national parliaments.

Publish global rankings: The IPU should create a dedicated webpage for displaying and comparing data on youth representation among its Member Parliaments, along the lines of its well-established rankings for Women in National Parliaments, reporting national data¹¹ and world and regional averages.¹² The data should be periodically updated online and accompanied by an annual report, similar to the annual review published for women parliamentarians. 13

Recognize diversity among youth: All data and reports on this topic should avoid treating "youth" as a homogeneous group. The data in this study indicate important differences between age ranges, and between young men and women in terms of their opportunities to enter parliament, which should be taken into account when designing policies for political inclusion. Depending on the country context, other identities may also be relevant dividing lines.

Align the eligibility ages to vote and run for political office: Most countries stipulate a minimum age of 18 to vote. In most cases, however, citizens must wait a period of years before they are eligible to stand as candidates, particularly in elections to the upper house of parliament. Data in this report suggest a clear relationship between higher eligibility ages and the lower representation of young lawmakers. Opening up spaces in parliament to young people thus requires that these ages be aligned.

Adopt youth quotas: Youth quotas are used only rarely as a mechanism to promote the inclusion of young people in politics. Yet the evidence from the widespread use of quotas for women reveals that, if well designed, such measures can be very effective in increasing the representation of marginalized groups. Depending on opportunities within the national context, quotas for young people could be pursued as part of constitutional or electoral reforms, or, alternatively, as voluntary policies inside individual political parties. To aid the search for options, the IPU might consider commissioning a more systematic study of the use and design of youth quotas around the world.

- 11. See www.ipu.org/wmn-e/classif.htm.
- 12. See www.ipu.org/wmn-e/world.htm.

Explore synergies with policies of inclusion for other groups: Some youth quotas explicitly specify that they be allocated to both men and women. Conversely, the data provided by Rwanda in response to the questionnaire show that the fact of reserving seats in the lower house for women was very effective in electing a large proportion of young women parliamentarians. To avoid electing only members of dominant groups, new and existing group-based policies should be designed or reformed to ensure that a diverse group of parliamentarians with that group background is elected.

Promote information sharing on youth-oriented parliamentary bodies: The IPU has supported the collection of data on parliamentary caucuses¹⁴ and committees¹⁵ focused on women and the promotion of women's issues in public policy. A similar initiative should be undertaken to support the development of networks among young parliamentarians and of a more systematic focus on youth issues in the work of parliaments.

Raise awareness of the need for more young people in politics: A great deal of global attention has been paid to the twin developments of youth apathy and youth engagement in less-traditional political venues. Promoting the election of more young parliamentarians can serve as one strategy to respond to both of these developments, by signalling to young people that politics is open to them and rethinking conventional ways of "doing politics" within formal institutions. These efforts can be bolstered by further investment in structures like youth parliaments and youth councils, which can give young people an opportunity to voice their opinions, learn how to participate in and influence the policy process, and develop the skills needed to be politically effective.

- 13. See for example www.ipu.org/pdf/publications/WIP2013-e.pdf.
- 14. See http://w3.ipu.org/en.
- 15. See www.ipu.org/parline-e/Instanceadvanced.asp.

References

Bouza, Luis. 2014. Addressing youth absenteeism in European elections. Stockholm: International IDEA and European Youth

Briggs, Jacqueline Ellen. 2008. "Young women and politics: an oxymoron?" Journal of Youth Studies 11 (6): 579-592.

Burness, Catriona. 2000. "Young Swedish Members of Parliament: Changing the world?" NORA: Nordic Journal of Women's Studies 8 (2): 93-106.

Cammaerts, Bart, Michael Bruter, Shakuntala Banaji, Sarah Harrison and Nick Anstead. 2014. "The myth of youth apathy: Young Europeans' critical attitudes toward democratic life." American Behavioral Scientist 58 (5): 645-664.

Carroll, Katherine Blue. 2011. "Not your parents' political party: Young Sunnis and the New Iraqi Democracy." Middle East Policy 18 (3): 101-121.

Dahlerup, Drude, Zeina Hilal, Nana Kalandadze, and Rumbidzai Kandawasvika-Nhundu. 2013. Atlas of gender quotas. Stockholm: International IDEA, Inter-Parliamentary Union and Stockholm University.

Darhour, Hanane and Drude Dahlerup. 2013. "Sustainable representation of women through gender quotas: A decade's experience in Morocco." Women's Studies International Forum 41 (2): 132-142.

Desrues, Thierry. 2012. "Moroccan youth and the forming of a new generation: Social change, collective action, and political activism." Mediterranean Politics 17 (1): 23-40.

Diuk, Nadia. 2013. "Youth as an agent for change: The next generation in Ukraine." Demokratizatsiva: The Journal of Post-Soviet Democratization 21 (2): 179-196.

Farthing, Rys. 2010. "The politics of youthful antipolitics: Representing the 'issue' of youth participation in politics." Journal of Youth Studies 13 (2): 181-195.

Goerres, Achim. 2009. The political participation of older people in Europe. New York: Palgrave.

Hughes, Melanie M. 2011. "Intersectionality, quotas, and minority women's political representation worldwide." American Political Science Review 10 (3): 604-620.

Inglehart, Ronald. 1997. Modernization and postmodernization: Cultural, economic, and political change in 43 societies. Princeton: Princeton University Press.

Inglehart, Ronald and Pippa Norris. 2003. Rising tide. New York: Cambridge University Press.

IPU. 2010. Youth participation in the democratic process. Resolution adopted by the 122nd IPU Assembly, Bangkok, Thailand.

IPU. 2013. Rules and working modalities of the Forum of Young Parliamentarians of the IPU. Geneva: Inter-Parliamentary

Joshi, Devin K. 2013. "The representation of younger age cohorts in Asian parliaments: Do electoral systems make a difference?" Representation 49 (1): 1-16.

Joshi, Devin K. 2014. "The inclusion of excluded majorities in south asian parliaments: Women, youth, and the working class." Journal of Asian and African Studies.

Joshi, Devin and Malliga Och. 2014. "Talking about my generation and class? Unpacking the descriptive representation of women in Asian parliaments." Women's Studies International Forum.

Kissau, Kathrin, Georg Lutz and Jan Rosset. 2012. "Unequal representation of age groups in Switzerland." Representation 48 (1): 63-81.

Krook, Mona Lena. 2009. Quotas for women in politics: Gender and candidate selection reform worldwide. New York: Oxford University Press.

Krook, Mona Lena and Diana Z. O'Brien. 2010. "The politics of group representation: Quotas for women and minorities worldwide." Comparative Politics 42 (3): 253-272.

Krook, Mona Lena and Jacqui True. 2012. "Rethinking the life cycles of international norms: The United Nations and the global promotion of gender equality." European Journal of International Relations 18 (1): 103–127.

Lisi, Marco and André Freire. 2012. "Political equality and the process of candidate selection: MPs' views in comparative perspective." Representation 48 (4): 373-386.

Mansbridge, Jane. 1999. "Should blacks represent blacks and women represent women? A contingent 'yes'." *Journal of Politics* 61 (3): 628–657.

Matthews, Hugh. 2001. "Citizenship, youth councils, and young people's participation." *Journal of Youth Studies* 4 (3): 299–318.

Miller, Warren E. and J. Merrill Shanks. 1996. *The new American voter*. Cambridge: Harvard University Press.

Patrikios, Stratos and Mark Shephard. 2014. "Representative and useful? An empirical assessment of the representative nature and impact of the Scottish Youth Parliament." *Journal of Legislative Studies* 20 (2): 236–254.

Phillips, Anne. 1995. *The politics of presence*. New York: Oxford University Press.

Putnam, Robert D. 2000. *Bowling alone*. New York: Simon & Schuster.

Reiser, Marion. 2014. "The universe of group representation in Germany: Analysing formal and informal party rules and quotas in the process of candidate selection." *International Political Science Review* 25 (1): 55–66.

Reynolds, Andrew. 2013. "Representation and rights: The impact of LGBT legislators in comparative perspective." American Political Science Review 107 (2): 259–274.

Scarrow, Susan E. 1999. "Parties and the expansion of democracy." *Party Politics* 5 (3): 341–362.

Shephard, Mark and Stratos Patrikios. 2013. "Making democracy work by early formal engagement? A comparative exploration of youth parliaments in the EU." *Parliamentary Affairs* 66 (4): 752–771.

Sloam, James. 2007. "Rebooting democracy: Youth participation in politics in the UK." *Parliamentary Affairs* 60 (4): 548–567

UNDESA. 2013. *World population prospects: The 2012 revision*. New York: United Nations Office of Development and Social Affairs.

UNDP. 2013. Enhancing youth political participation throughout the electoral process. New York: United Nations Development Programme.

UNDP. 2014. UNDP Youth strategy 2014–2017. *Empowered youth, sustainable future*. New York: United Nations Development Programme.

Annex 1: List of respondents

Andorra

Australia (lower and upper houses)

Austria (lower and upper houses)

Bangladesh

Belarus (upper house)

Belgium (lower and upper houses)

Bosnia and Herzegovina (lower and upper houses)

Brazil (lower and upper houses)

Burundi (lower house)

Cameroon (lower house)

Canada (lower and upper houses)

Cabo Verde

Chad

Chile (lower house)

China

Croatia

Cuba

Cyprus

Democratic Republic of the Congo (lower house)

Denmark

Equatorial Guinea (lower house)

Estonia

Finland

France (lower and upper houses)

Germany (lower house)

Greece

Hungary

Iceland

India (lower and upper houses)

Indonesia

Ireland (lower and upper houses)

Japan (lower and upper houses)

Kenya (upper house)

Latvia

Lithuania

Luxembourg

Malaysia (lower and upper houses)

Malta

Mauritius

Micronesia (Federated States of)

Monaco

Mongolia

Montenegro

Mozambique

Myanmar (lower and upper houses)

Namibia (upper house)

Netherlands (lower and upper houses)

New Zealand

Nicaragua

Niger

Norway

Paraguay (lower and upper houses)

Peru

Philippines (lower and upper houses)

Poland (lower and upper houses)

Portugal

Qatar

Republic of Korea

Russian Federation (upper house)

Rwanda (lower and upper houses)

San Marino

Sao Tomé and Principe

Serbia

Slovenia

South Africa (lower house)

Spain (lower and upper houses)

Sri Lanka

Suriname

Sweden

Switzerland (lower and upper houses)

Trinidad and Tobago

Tuvalu

Uruguay (lower and upper houses)

Viet Nam

Zambia

Zimbabwe (lower and upper houses)

2

Annex 2: Questionnaire

Questionnaire on youth participation in national parliaments

The survey is designed to establish the number of parliamentarians below the age of 45. It will also gather information on special mechanisms that exist to encourage or enhance the participation of young people in national parliaments.

The survey is on young members of national parliaments, as opposed to members of youth parliaments. ¹⁶ Please note that only question 10 deals with youth parliaments.

The survey findings will be presented at the IPU Global Conference of Young Parliamentarians, which will be held on 10 and 11 October 2014 in Geneva.

Country
Parliament/Chamber [For bicameral systems, please complete a separate questionnaire for each chamber]
Completed by (name/title)
Contact e-mail
Date

Please complete and return this form by **1 September 2014** to IPU Secretariat by e-mail to nr@ipu.org or by fax to +41 22 919 41 60. Questions can be directed to Ms. Zeina Hilal via e-mail zh@ipu.org.

16. A youth parliament is a platform – outside and beyond young parliamentarians themselves – to engage young people and expose them to democratic process and practices.

1. Please indicate the number of parliamentarians per age group.

Ag	e Group (Year Born)	Total	Male	Female
	-20 (1996–1994)			
21-	-30 (1993–1984)			
31-	-40 (1983–1974)			
41-	-45 (1973–1969)			
46-	-50 (1968–1964)			
51-	-60 (1963–1954)			
61-	-70 (1953–1944)			
71-	-80 (1943–1934)			
81-	-90 (1933–1924)			
91	and over (1923 and before)			
Nam	nse provide the name and contact detaine of birth/age		·	M _ F _
Nam Year	ne			M D F D
Nam Year Year	of birth/age			M F
Nam Year Year Phon	of birth/age of election/appointment/nomination _			M F
Nam Year Year Phon E-ma	r of birth/age r of election/appointment/nomination ne number ail			M D F D
Nam Year Year Phon E-m	of birth/age of election/appointment/nomination _ ne number ail	ollowing data:		M _ F _
Nam Year Year Phon E-m	r of birth/age r of election/appointment/nomination ne number ail	ollowing data:		M F
Year Year Phon E-m Plea	of birth/age of election/appointment/nomination _ ne number ail	ollowing data:		M F
Nam Year Year Phot E-m. Plea Age	r of birth/age r of election/appointment/nomination ne number ail see confirm, correct or complete the for of eligibility for voting	ollowing data:		M F
Nam Year Year Phoo E-m Plea Age Age Sup	r of birth/age	ollowing data:		M F

4. Do any measures exist to ensure or facilitate the election/appointment/nomination of young parliamentarians?

Yes No

If yes, please answer the following questions:

How is "young" or "youth" defined (for example, if the measure is a legislated quota for young people, what is the age limit that it sets out)?

Age or age-group:

Which of the following special measures are in use?

Measure	Yes	No	Do not know
Reserved seats ¹⁷			
Legal candidate quotas ¹⁸			
Political party quotas ¹⁹			
Other measures			
If other, please specify			
If yes, please provide details on the measu	ure(s) in place:		
Number of seats and/or percentage of candidate if multiple measures are in place, please describe them separate			
Year adopted (if known)			
Year modified (if applicable)			
Mechanism for selection			
Source			
Any additional information			
Are there any other initiatives taken in	the country to p	romote youth representa	ation in parliament?
Yes No No			
If yes, please provide details.			

. Is t	here a caucus or network of young par	riiamentarians within pa		
	Yes No No			
If y	res, please provide details on the caucus	s or network of young pa	rliamentarians.	
Nar	me of group:			
For	mal ²⁰ or informal ²¹ :			
Yea	r established (if known):			
'. Is tl	here a caucus or network dealing with	n youth issues within pa	rliament?	
	Yes No No			
lf y	res, please provide details:			
Nar	me of group:			
For	mal ²² or informal ²³ :			
Yea	r established (if known):			
Cor	e there any parliamentary bodies dealing mmittee/Commission on Women, You Yes No No res, please answer the following question	ith, and Sports)	These may deal wit	h other issues simultaneously – like a
Cor If y	mmittee/Commission on Women, You Yes No	ons:	These may deal wit	h other issues simultaneously – like a
If y	res, please answer the following question	ons:	These may deal wit	h other issues simultaneously – like a
If y Wh	Yes No No res, please answer the following question at is the nature of the parliamentary booking and the parliamentary booking the parliamentary bo	ons: dy or bodies?	These may deal wit	
If y Wh Ty Sta	res, please answer the following questic at is the nature of the parliamentary booking committee ²⁴ d hoc committee	ons: dy or bodies?	These may deal wit	
If y Wh Ty Sta	Yes No No res, please answer the following question at is the nature of the parliamentary booking committee ther bodys	ons: dy or bodies?	These may deal wit	
If y Wh Ty Sta	res, please answer the following questic at is the nature of the parliamentary booking committee ²⁴ d hoc committee	ons: dy or bodies?	These may deal wit	
If y Wh Ty Sta	Yes No No res, please answer the following question at is the nature of the parliamentary booking committee ther bodys	ons: dy or bodies? Yes	These may deal wit	
If y Wh Ty Sta	Yes No No res, please answer the following question at is the nature of the parliamentary body and and committee ther bodys other, please specify	ons: dy or bodies? Yes body or bodies.		
If y Wh Ty Sta Ac Ot If	Yes No No res, please answer the following question at is the nature of the parliamentary body and personal transfer of the parliamentary body are provided to the personal transfer of the parliamentary are provided details on the parliamentary are provided to the parlia	ons: dy or bodies? Yes body or bodies.		No
If y Wh Ty Sta Acc Ot If Plea	Yes No No res, please answer the following question at is the nature of the parliamentary body and hoc committee ther bodys other, please specify ase provide details on the parliamentary me of body:	rith, and Sports) ons: dy or bodies? Yes v body or bodies.		No
If y Wh Ty Sta Acc Ot If Plea	res, please answer the following questice at is the nature of the parliamentary body and hoc committee ther bodys other, please specify ase provide details on the parliamentary me of body:	ons: dy or bodies? Yes body or bodies.		No
If y Wh Ty Sta Ac Ot If Plea Nar Cha	Yes No No res, please answer the following questice at is the nature of the parliamentary body and in the parliamentary body and in the parliamentary body and in the parliamentary body and hoc committee ther bodys other, please specify ase provide details on the parliamentary me of body: Definition on Women, You was an answer to be parliamentary and provide details on the parliamentary and provide deta	ons: dy or bodies? Yes body or bodies.		No

^{17.} Policies/legislation that guarantee young people a minimum number of seats in parliament.

^{18.} Policies/legislation that require all political parties to nominate a minimum percentage of young candidates.

^{19.} Policies adopted by individual political parties to ensure a certain proportion of young candidates.

^{20.} Formal being affiliated to parliament.

^{22.} Formal being affiliated to parliament.

^{24.} Parliamentary commission/committee or sub-commission/sub-committee, etc.

9. Please provide data on political party affiliation of parliamentarians per age-group and sex:

Party name	Sex	18–20	21–30	31–40	41–45	46–50	51–60	61–70	71–80	81–90	91+
1.	$M \square$										
	F \square										
2.	$M \square$										
	F \square										
3.	$M \square$										
	F										
4.	$M \square$										
	F										
5.	$M \square$										
	F										
6.	$M \square$										
	F										
7.	$M \square$										
	F \square										
8.	$M \square$										
	F \square										

If necessary, please insert additional rows (or add additional pages).

10. Is there a youth parliament in your country?

s there a youth parliament in your country?
Yes □ No □
If yes, please provide details:
Name:
Formal ²⁵ or informal ²⁶ (please explain):
Targeted age group (for example, "under 25" or "ages 18–30"):
Size (number of members):
Number of boys/young men members:
Number of girls/young women members:
Process for selecting members (open vote, nomination, etc.):
Purpose (stated goals):
Activities and frequency:
Website (if one exists):

Other information:

Annex 3: Members of Parliament under 40

Single and	ngle and lower houses of parliament*				
Rank	per cent	Country			
1	36.7	San Marino			
2	34.1	Denmark			
3	31.2	Serbia			
4	31.1	Netherlands			
5	29.4	Hungary			
6	28.7	Belgium			
7	27.2	Norway			
8	26.7	Chile			
9	26.0	Latvia			
10	25.6	Slovenia			
11	25.5	Burundi			
12	25.0	Andorra			
13	23.8	Estonia			
14	23.0	Portugal			
15	22.5	Rwanda			
16	21.3	Paraguay			
17	20.6	Iceland			
18	20.0	Malta			
19	19.8	Sweden			
20	19.4	Cabo Verde			
21	19.0	Bosnia and Herzegovina			
11	11	Finland			
22	18.3	Ireland			
23	18.0	Austria			
24	17.9	Indonesia			
25	17.6	Germany			
26	17.2	Mozambique			
27	16.7	Cuba			
28	16.4	Sao Tomé and Principe			
29	16.1	Poland			
30	16.0	Suriname			
31	15.8	Philippines			
11	"	Zimbabwe			
32	15.5	South Africa			
33	15.2	Croatia			
34	15.0	Greece			
11	11	Montenegro			

^{25.} Formal being affiliated to parliament.

^{26.} Informal being not affiliated to parliament.

Rank	per cent	Country
11	11	Switzerland
35	14.5	Mongolia
36	14.1	Canada
"	11	Nicaragua
37	14.0	Spain
38	13.4	Australia
39	12.7	Japan
40	12.6	India
41	12.3	Peru
42	12.1	Lithuania
43	12.0	Chad
44	11.7	Luxembourg
45	10.9	Brazil
46	10.8	Malaysia
47	10.4	Zambia
48	10.2	Myanmar
49	10.0	New Zealand
50	9.8	Democratic Republic of the Congo
51	8.8	Niger
52	7.9	Equatorial Guinea
53	7.6	France
54	7.4	Sri Lanka
55	7.3	Trinidad and Tobago
56	7.1	Uruguay
57	6.7	Viet Nam
58	5.7	Bangladesh
//	11	Qatar
59	5.6	China
60	2.3	Republic of Korea
61	1.8	Cyprus
62	0.0	Cameroon
11	11	Micronesia (Federated States of)
"	11	Monaco
11	11	Tuvalu

Upper h	Upper houses of parliament**				
Rank	per cent	Country			
1	20.6	Kenya			
2	20.0	Belgium			
3	18.6	Ireland			
4	13.3	Bosnia and Herzegovina			
5	11.5	Myanmar			
6	10.3	Australia			
7	10.2	Spain			
8	9.5	Japan			
9	8.6	Russian Federation			
10	8.2	Austria			
11	6.5	Trinidad and Tobago			
12	5.4	Belarus			
13	5.3	Netherlands			
14	4.8	Malaysia			
15	4.3	Switzerland			
16	4.2	Philippines			
17	3.8	Namibia			
18	3.1	Poland			
19	3.0	India			
20	2.2	Paraguay			
21	0.9	France			
22	0.0	Brazil			
"	11	Rwanda			
"	11	Uruguay			
11	11	Zimbabwe***			

^{**}Data were not provided on the age distribution of parliamentarians in Canada.

 $[\]ensuremath{^{***}\text{Calculations}}$ for Zimbabwe are based on responses from 38 of 80 legislators.

^{*}Data were not provided on the age distribution of parliamentarians in Mauritius.

Annex 4: Members of Parliament under 45

Rank	per cent	Country
1	60.3	Netherlands
2	53.3	San Marino
3	50.0	Andorra
4	49.3	Belgium
5	48.6	Denmark
6	46.5	Equatorial Guinea
7	46.3	Paraguay
8	44.8	Serbia
9	44.4	Slovenia
10	44.0	Latvia
11	41.7	Portugal
12	40.6	Hungary
13	39.6	Burundi
14	39.2	Cuba
15	38.8	Rwanda
16	38.5	Norway
17	38.3	Chile
18	37.7	Indonesia
19	37.1	Malta
20	35.6	Estonia
21	34.7	Cabo Verde
22	32.7	Sao Tomé and Principe
11	11	Sweden
23	32.3	Ireland
24	31.7	Austria
11	11	Iceland
25	31.5	Australia
26	29.2	Germany
27	29.1	Zimbabwe
28	28.9	Mongolia
29	28.0	Poland
30	27.3	Zambia
31	27.0	Finland
32	26.6	Democratic Republic of the Congo
33	26.3	Greece
11	11	Montenegro

Single a	Single and lower houses of parliament*					
Rank	per cent	Country				
34	26.2	Peru				
35	26.1	Spain				
36	26.0	Philippines				
"	11	Suriname				
37	25.0	Japan				
"	11	New Zealand				
38	24.4	Mozambique				
39	24.2	Canada				
40	24.0	Switzerland				
41	23.0	Chad				
42	22.9	India				
43	22.7	Sri Lanka				
44	22.0	Trinidad and Tobago				
45	21.7	Luxembourg				
46	21.2	Brazil				
"	11	Uruguay				
47	20.3	Niger				
48	19.8	Malaysia				
49	19.7	Myanmar				
50	19.1	Lithuania				
51	19.0	Bosnia and Herzegovina				
52	18.5	Nicaragua				
53	15.5	France				
54	15.1	Bangladesh				
55	13.5	Viet Nam				
56	13.4	Cameroon				
57	12.5	Monaco				
58	11.6	China				
59	8.9	Cyprus				
60	6.3	Republic of Korea				
61	5.7	Qatar				
62	0.0	Micronesia (Federated States of)				
11	11	Tuvalu				

^{*}Data were not provided on the age distribution of parliamentarians in Mauritius.

Upper h	Upper houses of parliament**				
Rank	per cent	Country			
1	36.7	Belgium			
2	30.9	Kenya			
3	29.2	Philippines			
4	27.1	Ireland			
5	25.0	Australia			
6	23.1	Namibia			
7	22.6	Trinidad and Tobago			
8	22.1	Myanmar			
9	19.3	Spain			
10	18.0	Austria			
11	16.9	Japan			
12	15.2	Paraguay			
13	13.3	Bosnia and Herzegovina			
14	12.5	Belarus			
15	12.3	Russian Federation			
16	11.5	Rwanda			
17	9.7	Malaysia			
18	9.4	India			
19	9.3	Netherlands			
20	8.7	Switzerland			
21	8.2	Poland			
22	5.3	Zimbabwe***			
23	3.2	France			
24	2.5	Brazil			
25	0.0	Uruguay			



Inter-Parliamentary Union For democracy. For everyone.



ℓ +41 22 919 41 50
 ⇒ +41 22 919 41 60
 ⋈ postbox@ipu.org

Chemin du Pommier 5 Case postale 330 1218 Le Grand-Saconnex Geneva – Switzerland www.ipu.org

^{**}Data were not provided on the age distribution of parliamentarians in Canada.

^{***}Calculations for Zimbabwe are based on responses from 38 of 80 legislators.